











FLEXIBILITY | ADAPTABILITY | ORGANIZATION

Solutions for Educational Spaces From K-12 to Higher Education







GROUP SEATING



ORGANIZATION

Special-T is a leading commercial furniture provider for various industries, including education. Our extensive product selection reflects our commitment to designing furniture that meets the unique needs of K-12 and higher education classrooms, which includes everything from functional tables to seating options.

We have tables that allow the flexibility to transition from individual to group seating, sit-to-stand tables, collaboration tables for libraries and meeting rooms, and a table for every need in learning environments and their complimentary spaces.

Table Options for Today's Learning Spaces Technology Options: Data, Power & Wire Management

Easily transition from individual to group seating

29", 42", Custom Heights

Stationary, Flip & Nest, Height Adjustable Tables

Heavy-duty products for daily use

Casters, grommets, and many more options









REARRANGE | RECONFIGURE | MOVE & STORE

Tables for Educational Spaces Learning | Gathering | Administrative

Individual and Flex Seating



Classrooms



Teacher Desks | Administrative Offices



Meeting Rooms & Work Areas



Café & Gathering Places

Group Seating and Collaboration · · · ·









Tables for Educational Spaces Classrooms | K-12 | Higher Education

Special-T's tables for kindergarten and elementary school classrooms can accommodate young children's needs, lower to the ground, with rounded edges and easy-to-clean surfaces. Adapt the classroom to various teaching styles, such as circular tables for collaborative work or individual activities.

For middle school to higher education needs, our standard height tables allow for individual or cluster seating, facilitating group work. Durable, sturdy, and long-lasting, Special-T tables will withstand the high traffic and use of busy classrooms.

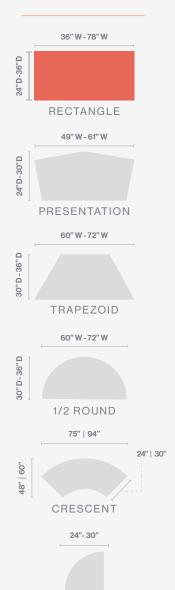
Since tables are an indispensable component of any classroom setting, select from our wide offering of classroom tables that deliver functionality, flexibility, and customization options, from base and top colors to casters and glides.





LINK promotes
seamless transitions
between learning
activities, from
individual to group
seating, to nesting
tables when not in use

TOP SIZES & SHAPES





LINK FLIP & NEST | C-4 CONFIGURATION | KENSINGTON MAPLE TOPS | METALLIC SILVER BASES

TIGHT NESTING

Tight nesting allows for space saving storage when tables are not in use.



1/4 ROUND



LINK Flip & Nest | Key Features

Cast aluminum feet

Single-point release accessible along the entire length of the table

9-1/3" nesting between each table

4 ganging clips for easy table connection side to side or

back to back

Two locking casters

Quarter round top is a linking corner supported by flush mount

plates on both sides

Metallic Silver base

OPTIONS

Inset base for tops 60" and 72" wide

Modesty Panels

Grommets

Power & Data

Wire Management

STANDARD & INSET BASE

Tight nesting allows for space saving storage when tables are not being used.



FULL BASE



INSET BASE



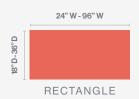
Ella is ideal for classrooms; its durable construction provides stability along with a functional and timeless design. Sturdy and reliable, Ella will withstand heavy use in busy classrooms where students interact with the furniture, making it an excellent school investment. Easily rearrange tables available in several top shapes and create seating that fosters interaction.

Ella features heavy-duty metal legs, sturdy and durable, with a large weight capacity and comfortable undertable space



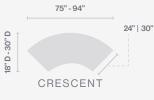
ELLA | POWDER BLUE, METALLIC GOLD & PISTACHIO BASES | WHITE TOPS

TOP SIZES & SHAPES











1/4 ROUND







Ella | Key Features

Standard Height: 29"

Bar Height: 42" only on 3" and 4" Columns

Custom Heights: 5" - 42"

2", 3", and 4" column diameter

OPTIONS

Casters Privacy Screens

2" Folding Legs Grommets

Quick Align Table Connector Power & Data

Modesty Panels Wire Management



EllaVate tables are versatile, practical, and can adapt to different settings and user needs. Ideal for younger children's' classrooms, EllaVate offers the flexibility to accommodate diverse learning styles and promotes comfort, making it a valuable investment for learning environments.

EllaVate

features heavyduty spring clip adjustable legs, versatile gusseted top plates, and a tamper-resistant locking system




TOP SIZES & SHAPES













ELLAVATE | SOFT TRIANGLE WHITE TOPS | METALLIC GOLD BASES



EllaVate | Key Features

Stationary or Height Adjustable

Adjustable Rate: 22" - 30.25"

1-7/8" outer column diameter

1-1/2" inner column diameter

Adjusts height in 1" increments

OPTIONS

Casters

Grommets

Modesty Panels

Power & Data

Privacy Screens

Wire Management

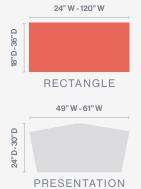




Kingston complements various design styles and adapts to learning and flex areas' needs. The Kingston family includes stationary, floding, and Easy-Roll tables in different shapes that can connect to create functional spaces for group collaboration.

Kingston Flip & Nest Tables feature a single-point locking mechanism that ensures the table stays flipped or extended. Accommodate any group size or activity with intelligent flexibility and easy space adaptations. Flip it, roll it, and stack it for easy storage.

KINGSTON STATIONARY SIZES & SHAPES



48"W-72"W

0,00
0,00
10,00
TRAPEZOID







OPTIONS

Casters

T, or C folding legs

EZ Roll

Quick Align Table Connector

Modesty panels

Privacy Screens

Grommets



KINGSTON FLIP & NEST | WHITE TOPS | METALLIC SILVER BASES

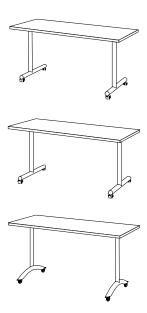
STRENGTH & DURABILITY



Kingston | Key Features

T, C, or Arched Legs Standard Height: 29" Counter Height: 36" Bar Height: 42" Custom Height: 5" - 42" Self-leveling glides





Kingston Flip & Nest

Key Features

C, T, or Arched Legs Standard Height: 29"

Single-point locking mechanism

4-3/4" between each table

Heavy-duty mounting beam

Two locking casters

TIGHT NESTING

 $\label{thm:continuous} \mbox{Tight nesting allows for space saving storage when tables are not being used.}$









The straightforward design of the square post legs attaches flush to the tabletop complements any space for a clean look. As a result, Quatro is a functional and practical choice for any classroom.



QUATRO | WHITE DRIFTWOOD TOPS | IVORY BASES

TOP **SIZES & SHAPES**



24" W - 48" W

SQUARE

24" W - 48" W ROUND



Quatro | Key Features

Standard Height: 29"

Bar Height: 42"

Custom Heights: 5" - 42"

Legs attach flush to the tabletop

OPTIONS

Casters

Quick Align Table Connector

Grommets

Power & Data

Wire Management









Unlimited | Configurations

Reconfiguring tables with different shapes can be an effective way to transform a classroom or learning space. Teachers can create a more dynamic and interactive environment that supports different learning styles and activities by experimenting with various table shapes, such as rectangular, circular, or semicircular.

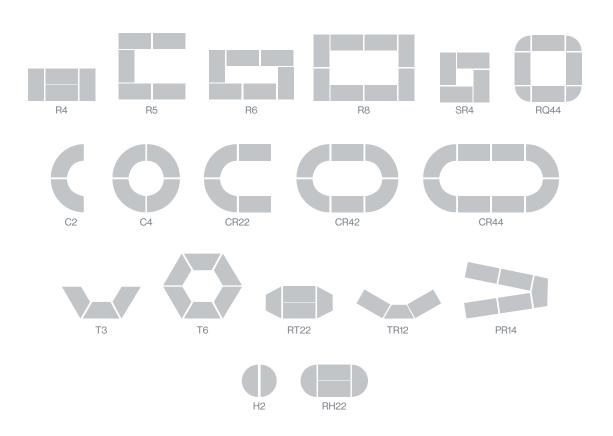
For instance, circular tables promote collaborative learning and foster communication, while rectangular tables can be more suitable for lectures and presentations. Additionally, rearranging tables can maximize space utilization and create a more spacious and organized classroom, improving students' focus and engagement.

Overall, mixing tables with different shapes can be a simple yet impactful way to enhance the learning experience for students.



Reconfigure with Ease

Most Special-T tables are available in various top shapes and can be arranged for group seating. Starting with rectangular tables can create group seating, and introducing dynamic shapes like presentation, half circle, or crescent will increase the set-up possibilities.






Transform-2

Transform-2 features a versatile contemporary base with straight-on nesting in the flip-top application. Its lightweight material, casters, and one-handed activation allow anyone to quickly flip and move these tables. In addition, a perforated steel modesty panel is an integral part of the base, providing privacy and a sleek look.



TRANSFORM-2 | STUDIO TEAK TOPS | METALLIC SILVER BASES



TOP SIZES





Transform-2 | Key Features

Tubular legs are connected by a 14" modesty panel

Straight on nesting, 7-1/2" per table

The stretcher bar spans between the table legs

2" dual-wheel locking casters with silver caps

One-handed activation on both sides

OPTIONS

Quick Align Table Connector

Power & Data

Grommets

Wire Management





STRUCTURE SQUARE | STUDIO TEAK TOPS | METALLIC SILVER BASES



TOP SIZES



Structure Square | Key Features

Standard Height: 29"

Bases mount flush to the top edges

Adjustable leveling glides

OPTIONS

Grommets Power & Data Wire Management











Tables for Educational Spaces Group Seating | Gathering | Café

Tables for gathering places like cafeterias and libraries in learning environments serve as central meeting points for students, faculty, and staff. Special-T's tables have options that accommodate large groups of people and facilitate socialization and collaboration, including flexible seating arrangements for small or large groups.

Tables in shapes promote comfort and are spacious, including optional built-in power outlets or USB ports can accommodate the use of laptops and other electronic devices. Our tables for gathering places in learning environments create a welcoming and inclusive atmosphere that promotes community and collaboration.









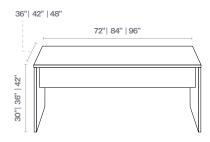
PLURAL | BLACK | BAR HEIGHT

STANDARD COLORS





PLURAL SIZES





Plural | Key Features

Standard Height: 30" Depths: 36", 42", 48"

Counter Height: 36" Widths: 72", 84", 96"

Bar Height: 42" Standard Glides

OPTIONS

Custom laminate colors with upcharge and extended lead time Power & Data management

Wire management



additional users, the person-per-room ratio with the system's add-on capabilities.

Customize AIM EZ Desking with strategic placement of air purification, screens, and various electrical and wire management solutions.

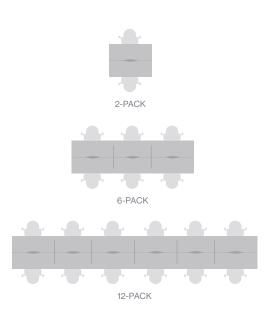


AIM EZ DESKING | 2-PACK | WHITE TOP | PISTACHIO BASE

AIM EZ Desking

features units from two users and up to twelve; add packs in multiples of two.

Customize units with power and data management options, returns for added worksurface, and pedestals for convenient storage





AIM EZ Desking | Key Features

Standard Height: 29"

3 mm edge matching the top

Worksurface Depth: 24" and 30"

Worksurface Widths: 48", 60", 72"

Flush mount kit and shared legs connect the worksurfaces

Steel top supports for added stability

Integrated Villa Daisy Chain - 2 power, 2 USB, 1 data knowckout,

2 convenience outlets

OPTIONS

Power: USB, Power & Data, Wire Management

Privacy Screens: Clear Plexiglas, Frosted Acrylic, PET

Other Options:

Air Purification, Pedestals, Returns, Grommets, Monitor Arms

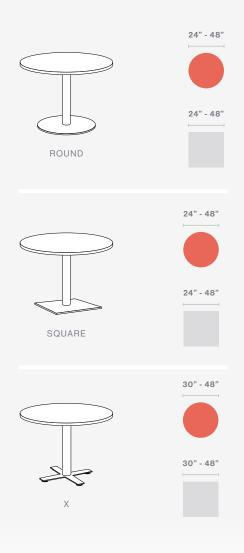


Sienna hospitality tables are a staple in the Sienna family, perfect for café, breakroom, and podium applications. Available in sitting, standing, and custom height modifications, this versatile table has options that meet the needs of various settings. Featuring laser-cut steel, Sienna delivers stability, sturdiness, and durability for busy gathering spaces. These tables provide a reliable and practical solution for hospitality, ensuring a welcoming and comfortable user experience for guests while standing the test of time.



SIENNA HOSPITALITY | KENSINGTON MAPLE TOPS | PISTACHIO BASES

BASE OPTIONS & TOP SIZES





Sienna Hospitality | Key Features

Dining and Bar Heights: 29" | 42"

3" Diameter Column

3/8" thick laser-cut solid steel base

Base types: Round, Square, X

Leveling glides

OPTIONS

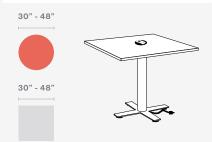
Footring for 42" H Power & Data Wire Management



SIENNA-X CP | DESIGNER WHITE TOPS | POWDER BLUE BASES

BASE OPTIONS & TOP SIZES







NODE POWER UNIT | 1 ELECTRIC | 2 USB



Sienna Café Power

Sienna Café Power tables offer an authentic meeting solution for all types of gatherings, making it easy to charge devices and achieve productive interactions. Whether Sienna Café Power is in a café or lounge area, a wide range of sizes, shapes, color options, and dining or bar heights offer the flexibility to meet any project requirement.

Sienna Café Power | Key Features

Dining and Bar Height

Laser-cut solid steel floor plate

Round or X base

Leveling glides

Node™ in-surface power unit

2 Power or 1 Power / 1 USB

120" Plug Power Cord

Optional Foot-ring

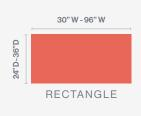
Optional casters

Optional power, data, wire management

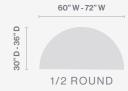


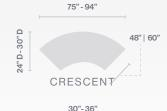
ANTONIO | DESIGNER WHITE TOPS | IVORY BASES

SHAPES & TOP SIZES











1/4 ROUND



Antonio

Antonio features steel tubular legs with two welded cross members and is a sturdy and versatile table designed for practicality and style that can withstand heavy use. Its construction allows for seamless connectivity between multiple tables, facilitating group seating arrangements. Adding to its adaptability, it offers ample space for users to gather, learn, or enjoy meals together.

Antonio | Key Features

Standard Height: 29" 2" Diameter columns

Bar Height: 42" Welded cross members connect the legs

Counter Height: 36" Welded mounting plates

Custom Height: 5" - 28.99" Leveling glides

OPTIONS

Casters Privacy Screens Power & Data

Modesty Panels Grommets Wire Management











Tables for administrative offices in educational environments are crucial in supporting the institution's day-to-day operations. These tables are designed with functionality and organization in mind to cater to the needs of administrators and teachers.

Special-T offers tables that may include additional features like cable management systems or integrated power outlets to facilitate the use of technology such as computers or printers. Ergonomics is another critical consideration, with adjustable heights or ergonomic design elements to promote comfort during long work hours. Finally, tables for administrative offices in educational environments should enhance productivity, organization, and efficiency, providing a functional workspace for administrators and teachers to carry out their vital roles effectively.



Patriot Electric

Patriot allows users to find a healthy balance of sitting and standing throughout the long workday. With a robust dual motor, extremely low noise level, and an elegant controller touchscreen with customizable settings for desired user heights, this product product lets the user transform seamlessly from sitting to standing within seconds with the push of a button.


Patriot Base | Colors













PATRIOT ELECTRIC | WHITE TOPS | RED BASES

Patriot Electric | Key Features

Made in the U.S.A.

T or C Leg

2-Stage height range is 28" - 47" (without the top) with a 19" stroke

3-Stage height range is 24" - 48" with a 23.5" stroke

2 and 3-column bases

22" and 28" feet

Meets BIFMA X5.5 standards

UL 962 approved

Rated load including the top: Two-leg - 200 lbs | Three-leg - 250 lbs

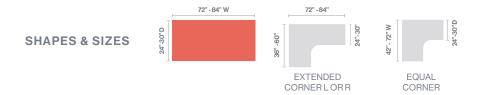
Functional load: Two-leg - 342 lbs | Three-leg - 378 lbs

OPTIONS

Programmable up & down switch Privacy screens
Casters Grommets
Modesty panels

ELECTRICAL INFORMATION

Dual motor Maximum lifting speed:
Motor noise <43 db 1-3/8 sec





STRUCTURE H | WHITE TOP | EVERGREEN BASE

Structure H | Key Features

Standard Height: 29"

Bases attach flush to the top

2" x 1" rectangular steel columns

Welded cross member connects the legs

2" Diameter columns

Leveling glides

OPTIONS

Grommets

Power & Data

Wire Management

TOP SIZES





Structure H

Structure-H has a clean and elegant look that complements various interior styles. Using 14 gauge rectangular steel and all-welded construction ensures sturdy and durable bases that can withstand the test of time. Whether in an office, classroom, or transition area, Structure-H effortlessly blends in with its surroundings combining form and function while delivering visual elegance and long-lasting durability.







Structure Square

The modern Structure Square base attaches flush to the tabletop, providing a stable and sturdy foundation for a table with a sleek and minimalist look. It also promotes a clean and seamless appearance with no gaps between the base and top, making it easy to clean and maintain. This functional table allows for ample legroom and provides a comfortable seating experience for users, and pleasing aesthetics, for classrooms, laboratories, and other working areas.

Structure Square | Key Features

Standard Height: 29"

Bases mount flush to the top edges

Adjustable leveling glides

OPTIONS

Grommets

Power & Data

Wire Management

TOP SIZES









CLASSROOMS K-12 TO HIGHER EDUCATION



Solutions for Educational Spaces From K-12 to Higher Education



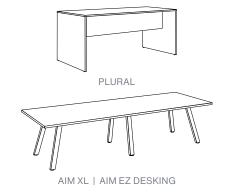




KINGSTON



GROUP SEATING





DESKS







STRUCTURE H



STRUCTURE SQUARE



TRANSFORM-2



FLEXIBILITY
COLLABORATIVE LEARNING
DYNAMIC SPACES



STRUCTURE SQUARE



KINGSTON | WHITE TOPS | METALLIC SILVER BASES

OPTIONS | ACCESSORIES

TOP OPTIONS

1-DAY QUICK SHIP TFL With matching color Vinyl Edge

5-DAY | QUICK SHIP HPL With matching or contrasting Color Vinyl Edge

OPTIONS+

ALL WILSONART &
FORMICA LAMINATES AVAILABLE

WOOD VENEER
3mm stained Edge to match the Veneer
Standard Square Corners
Optional Rounded Corners

BASE FINISHES

1-DAY | 5-DAY
Stock Colors





OPTIONS+

Wide variety of custom colors

DESIGNER COLORS

New!



ACCESSORIES

MODESTY PANELS GROMMETS POWER & DATA WIRE MANAGEMENT QUICK ALIGN TABLE CONNECTOR



For all 1-DAY, 5-DAY, and OPTIONS+ finish options please visit SpecialT.net lmages are representative of the material and may not be an exact match



TABLES, BASES & ACCESSORIES



11820 Wills Rd, Suite 140, Alpharetta, GA 30009 888.705.0777 www.SpecialT.net